The Technology of Modern Filtration Filters Designed and Built for Today's Industries



TABLE OF CONTENTS Conventional Wrap Style

0

.......

OIL SEPARATORS	2–3
Pleated Air-Oil SEPARATORS	4–5
Deep Filter OIL SEPARATORS	6–7
Spin-on Type OIL SEPARATORS	8–9
Refrigeration & Natural Gas OIL SEPARATORS	. 10–11
Oil Filters OIL FILTERS	12-13
Coalescing FILTERS	. 14–15
Compressed AIR FILTERS	. 16–17
Synthetic LUBRICANTS	18
Additional PRODUCTS	19
Panel Filter	20

KELTEC Technolab, Inc. 2300 E. Enterprise Parkway Twinsburg, OH 44087, U.S.A. 1 - 800 - 289 - 7377 (330) 425 - 3100 Fax (330) 425 - 3550 sales@keltecinc.com www.keltecinc.com



Compressed air and gas is essential in many industries for its use in equipment operation, instrumentation, refrigeration and a variety of industrial processes. Clean, oil-free air or gas is a requirement to reduce maintenance and replacement costs. Unfortunately, even atmospheric air contains objectionable contaminants, in both solid and liquid forms, that must be removed prior to the use of the compressed gas. Additionally, in many compressor and vacuum packages, oil is intentionally introduced as a coolant and sealant which must also be taken out prior to air use.

KELTEC Technolab manufactures a wide range of air-oil separators for air compressors and vacuum packages, as well as air inlet, oil and coalescing type filters, that when used together, provide the ultimate in system operation and protection.

KELTEC Technolab oil separators operate on the familiar principles of fine liquid droplet coalescence in a flowing gas stream. These processes have been refined and tailored into packages that meet the special high performance and physical requirements of the air/gas compressor industry.

Regardless of style (conventional, pleated or deep), KELTEC Technolab oil separators will provide for performance as shown here:

Pressure drop (at load): Pressure resistance (against collapse):			
Efficiency (remaining oil in gas stream):	2-3 ppm / 2-3 mg/m3		
Operating temperature:	(standard) 180° F / 82° C to 230° F / 110° C (higher temperature models available)		
Materials:	 A. Media—both wet laid and high loft solely or in combination B. Bonding compound—polyurethane or epoxy C. Body components—corrosion resistant steel Dependent mainly upon the cleanliness of the oil and gas being compressed as well as the initial amount of oil contained in the gas stream; several thousands of hours of operation are possible in a well-functioning compressor or vacuum system. 		
Service life:			

KELTEC Technolab

Conventional Wrap Style **OIL SEPARATORS**



The standard conventional oil separator is the original design for the removal of oil aerosols from the compressed air stream. This element design consists of a specific amount of a uniform grade of borosilicate glass fibers, "wrapped" onto a support tube. When properly sized to the cfm/m3/ min flowrate and corresponding operating pressure of the machine, this element will provide consistent performance according to the following data:

A. Pressure drop (initial)

2–3 psi / .20 bar

B. Pressure resistance

70 psi / 5 bar

C. Efficiency

2-3 ppm / 2-3mg/m3 residual oil

Conventional Wrap Style OIL SEPARATORS



	<u> </u>		<i>4--</i> r
Å	-($\left(\right)$	_)) + B
	X		î
			/
		-	
	TOP VIEW	OUTLET EN	10

						1
Conventio	nal W	rap Sty	le Oil Sepa	rators		
			A	В	C	D
Part No.	Ca	pacity	Flange OD	Flange ID	Length	Body OD
	cfm	m3/m	inches / mm	inches / mm	inches / mm	inches / mm
KV70-032	70	2.00	6.69 / 170	3.46 / 88	8.35 / 212	5.31 / 135
KV110-010	124	3.50	6.69 / 170	3.46 / 88	12.48 / 317	5.31 / 135
KV200-042	124	3.50	7.87 / 200	4.84 / 123	9.53 / 242	6.69 / 170
KV150-019	159	4.50	7.87 / 200	4.84 / 123	12.48 / 317	6.69 / 170
KV210-009	230	6.50	7.78 / 200	4.84 / 123	17.60 / 447	6.69 / 170
KV240-007	282	8.00	12.60 / 328	8.66 / 220	12.48 / 317	10.82 / 275
KV280-010	318	9.00	10.79 / 274	6.50 / 165	16.60 / 447	8.66 / 220
KV425-003	424	12.00	12.91 / 328	8.66 / 220	18.19 / 462	10.83 / 275
KV400-006	424	12.00	10.79 / 274	6.50 / 165	24.09 / 612	8.66 / 220
KH500-016	495	14.00	13.98 / 355	9.65 / 245	20.16/512	11.81 / 300
KV600-019	600	17.00	13.98 / 355	9.65 / 245	24.09 / 612	11.81 / 300
KV670-004	671	19.00	13.98 / 355	9.65 / 245	26.46 / 672	11.81 / 300
KV610-002	706	20.00	12.76 / 324	8.66 / 220	30.00 / 762	10.83 / 275
KV880-001	848	24.00	13.98 / 355	9.65 / 245	32.76 / 832	11.81 / 300
KV1050-001	1024	29.00	13.98 / 355	9.66 / 245	39.84 / 1012	11.81 / 300
KV1300-019	1483	42.00	22.40 / 570	15.75 / 400	36.22 / 920	18.70 / 475

Pleated Air-Oil SEPARATORS



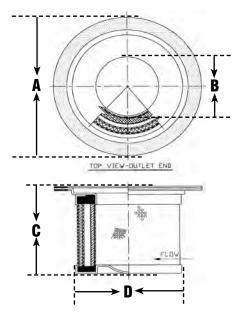
KELTEC

Technolab

One common method of increasing the capacity of a given sized air-oil separator is through the use of pleated filter media. In this case, the filter media is processed through a machine whereby the normally flat surface is "pleated" or induced into a wave-like appearance. A separator configured in this manner can then be suited for approximately 2x the air flow capacity, as that of a standard air-oil separator, manufactured in the standard, wrapped method.

Pleated Air-Oil SEPARATORS





Pleated Air-Oil Separators								
			A	В	C	D		
Part No.	Cap	acity	Flange OD	Flange ID	Length	Body OD		
	cfm	m3/m	inches / mm	inches / mm	inches / mm	inches / mm		
KV150-013P	150	4	7.88 / 200	3.88 / 99	6.81 / 173	6.75 / 171		
KV210-004P	210	6	7.88 / 200	3.88 / 99	9.88 / 251	6.75 / 171		
KV525-001P	525	15	10.66 / 271	5.25 / 133	16.00 / 406	8.38 / 213		
KV820-001P	820	23	10.66 / 271	5.25 / 133	24.00 / 610	8.38 / 213		
KV1970-001P	1970	56	23.75 / 603	15.00 / 381	22.25 / 565	19.00 / 483		
KV3000-001P	3000	250	23.25 / 591	15.00 / 381	36.25 / 921	19.00 / 483		

Deep Filter OIL SEPARATORS



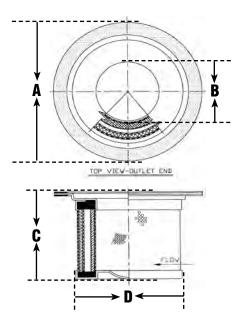
KELTEC

Technolab

Another common method of obtaining increased air flow capacity from a given size air-oil separator is to manufacture the element in so-called "deep filter" construction. This form of separator uses as many as three different grades of borosilicate glass, wrapped onto the support tube in larger than normal amounts. The finished product then achieves increased airflow capacity very similar to that of the pleated air-oil separator, while at the same time maintaining low initial pressure drop and residual oil content. Field testing of this element has demonstrated an improvement in oil separation especially in high "challenge rate" applications, in which more oil aerosol is contained in the compressed air than is normal.

Deep Filter OIL SEPARATORS





Deep Filter Type Oil Separators							
		A	В	C	D		
Part No.	Capacity	Flange OD	Flange ID	Length	Body OD		
	cfm / m3/min	inches / mm	inches / mm	inches / mm	inches / mm		
KV61-011	125 / 3.54	8.66 / 220	2.95 / 75	6.30 / 160	5.31 / 135		
KV66-012	160 / 4.53	6.69 / 170	2.95 / 75	7.87 / 200	5.31 / 135		
KV100-027	230 / 6.51	7.87 / 200	4.29 / 109	9.06 / 230	6.69 / 170		
KV150-034	320 / 9.06	7.87 / 200	4.29 / 109	12.00 / 305	6.69 / 170		
KV265-018	565 / 16.00	13.98 / 355	8.66 / 220	12.00 / 305	11.81 / 300		
KV335-006	705 / 19.97	12.91 / 328	8.23 / 209	15.75 / 400	10.83 / 275		
KV350-022	775 / 21.95	13.98 / 355	8.66 / 220	15.75 / 400	11.81 / 300		
KV440-013	990 / 28.04	13.98 / 355	8.66 / 220	19.69 / 500	11.81 / 300		
KV535-003	1200 / 33.98	13.98 / 355	8.66 / 220	23.62 / 600	11.81 / 300		
KV625-012	1425 / 40.36	13.98 / 355	8.66 / 220	27.56 / 700	11.81 / 300		

KELTEC Technolab

Spin-on Type OIL SEPARATORS

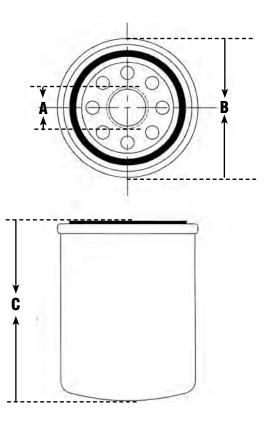


This method of oil separation consists of a deep bed type oil separator element, placed inside of a pressure resistant body, or "can" similar to that of traditional oil filters. Extremely easy to replace in comparison to standard oil-separators which are enclosed in a pressurized tank, this element design is somewhat limited in application due to restrictions of air flow capacity.

Spin-on Type OIL SEPARATORS







Spin-on Type Oil Separators							
		А	В	C			
Part No.	Flow Rate	Thread	Body Diameter	Length			
	cfm	m3/m	inches / mm	inches / mm			
KD490-006	35.00 / 1.00	m22 x 1.5	2.99 / 76	5.00 / 127			
KD610-008	70.00 / 2.00	m24 x 1.5	3.66 / 93	8.35 / 212			
KD710-009	106.00 / 3.00	m39 x 1.5	5.35 / 136	6.97 / 177			
KD690-006	141.00 / 4.00	m32 x 1.5	4.25 / 108	10.24 / 260			
KD900-018	194.00 / 5.50	m39 x 1.5	5.35 / 136	11.89 / 302			

KELTEC Refrig Technolab

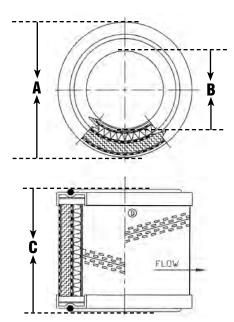
Refrigeration & Natural Gas **OIL SEPARATORS**



Special inorganic materials are required for the construction of properly functioning oil separators in refrigeration and natural gas compressor packages. In these units, gases other than air (such as Freon, ammonia or natural gas) are being compressed and mixed with lubricating oil which still must be removed prior to use of the gas. These types of gases, along with ancillary materials often contained in natural gas, are not suitable for typical oil separator construction, and care must be given to the proper selection of all materials in order to ensure proper functioning of the separator.

Refrigeration & Natural Gas **OIL SEPARATORS**

KELTEC Technolab has the longest history of successful oil separation technology for this field. From the coalescing materials to the sealing methods used, you can be confident in oil separators for refrigeration and natural gas purchased from KELTEC Technolab. A wide range of standard sizes are available, as well as a broad capability to produce elements custom-suited for your specific application.



Refrigeration & Natural Gas Oil Separators						
	A	В	C			
Part No.	OD	ID	Length			
	inches / mm	inches / mm	inches / mm			
KR1100-005P	9.40 / 239	6.12 / 155	34.00 / 864			
KR435-006P	9.40 / 239	6.12 / 155	28.00 / 711			
KR770-008P	9.40 / 239	6.12 / 155	24.00 / 610			
KR325-015P	9.40 / 239	6.12 / 155	18.00 / 457			
KR500-018P	9.40 / 239	6.12 / 155	16.25 / 413			
KR375-022P	7.00 / 179	4.00 / 102	18.00 / 457			
KR385-014P	7.00 / 179	4.00 / 102	12.00 / 305			

Oil Filters OIL FILTERS



KELTEC

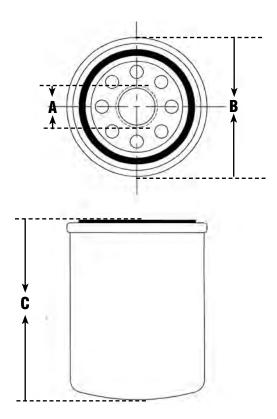
Technolab

In the compressor system, the oil itself must be filtered on a regular cycle so as to remove contaminants that may enter the compressor and damage the unit. This is accomplished through the installation of a lube oil filter, either in cartridge, or spinon form, which then ensures that all of the oil is cleaned as it moves through the filter.

Filtering in 5–25 micron range (depending upon application), it is again, the depositing of oil-borne contaminants over time (similar to the oil-separator), that causes the oil filter to continually increase in differential pressure to a point at which it must be replaced in order to continue proper filtration of the compressor oil.

Oil Filters **OIL FILTERS**

Like all of our products, KELTEC Technolab oil filters are built of the highest quality materials and workmanship. Specific filtration levels are obtained through the exclusive use of high grade filter media and consistent surface area control, obtained by a strict maintenance of pleat quantity and depth. Leakages are prevented by the positive seals obtained with both plastisol and epoxy encapsulation. Viton seals are used where applications of synthetic oil are typical.



Oil Filters				
		A	В	C
Part No.	Capacity (gallons/liters/min.)	Thread	OD inches / mm	Length inches / mm
KL310-017	2.17 / 12.00	3/4–16	3.15 / 80.00	3.66 / 93.00
KL470-008	5.00 / 20.00	3/4–16	3.15 / 80.00	5.50 / 140.00
KL510-016	10.50 / 40.00	1–12	3.78 / 96.00	6.77 / 172.00
KL320-004	10.50 / 40.00	3/4–16	3.78 / 96.00	5.50 / 140.00
KL460-009	10.50 / 40.00	1–12	3.78 / 96.00	5.50 / 140.00
KL135-035	11.89 / 45.00	1–12	3.78 / 96.00	6.77 / 172.00
KL440-015	18.50 / 70.00	1–12	3.78 / 96.00	8.30 / 210.00
KL590-007	18.50 / 70.00	1–12	4.33 / 110.00	8.94 / 227.00
KL800-020	47.50 / 180.00	1-1/2–16	5.50 / 140.00	11.89 / 302.00

Coalescing FILTERS



KELTEC

Technolab

Once generated by the air compressor, (compressed) air often must be further filtered so as to meet the exacting needs of the industrial applications for which it is used. This is most effectively done through the use of a downstream coalescing filter, or series of filters. It is a common misconception that "oilfree" air compressors do not require this precaution. However, atmospheric air typically contains a significant amount of water, oil vapor and other contaminants, especially in industrial areas.

Upon compression, therefore, these contaminants are concentrated into the compressed air, whether the machine is "oil-free" or oil-flooded. Accordingly, the use of fine, coalescing filters is essential for both types of compressors, so as to prevent an accumulation of such contaminants in pneumatic machinery.

Coalescing FILTERS

KELTEC Technolab coalescing filters are the simple way to avoid such contamination in your expensive equipment. Our filters provide the highest level of clean, compressed air with a minimum loss of energy (pressure drop). Through the selection of the appropriate grade of borosilicate microglass filtration media, and maintaining the quantity, diameter, and direction of individual fibers, KELTEC Technolab coalescing filters guarantee your air compressor system will operate correctly with minimal operational upkeep.



SOME STANDARD PART NO.'S (Coalescing Filters)							
KELTEC Technolab PN	Length inches / mr	n	OD inches /				
KPFEKO6 *	2.64	67	1.38	35			
KPFEK13 *	3.27 8	33	1.97	50			
KPFEK25 *	4.72 12	20	1.97	50			
KPFEK40 *	6.30 10	50	2.83	72			
KPFEK85 *	10.24 20	60	2.83	72			
KPFEK195 *	12.99 33	30	3.39	86			
KPFEK295 *	24.92 63	33	3.39	86			
KPFEK400 *	16.37 4	16	4.49	114			
KPFEK500 *	25.08 63	37	4.49	114			
* The following grades are available:			•				
AOVE-CBM 99.97% 1 micron							
AAYE-CB 99.97% .01 micron							
AC-AB oil vapor and odor remove	al						

Compressed AIR FILTERS

Housing	Connection	Flow Rate	Max. Pressure		Housing I	Dimension	s (inches)		Element
Part No.	Size	(cfm)	(psi)	α	b	C	d	е	(p/x/y/a)
CAH 0058	1/2″	58	235	3.78	.79	9.33	5.90	.87	KP0058
CAH 0088	3/4″	88	235	4.61	1.34	14.76	7.48	2.20	KP0088
CAH 0117	3⁄4″	117	235	4.61	1.34	14.76	9.48	2.20	KP0117
CAH 0147	1″	147	235	4.61	1.34	18.31	11.81	2.20	KP0147
CAH 0353	1 ½″	353	235	4.61	1.34	20.87	16.73	2.20	KP0353
CAH 0500	2″	500	235	6.69	2.52	28.43	18.90	2.20	KP0500
CAH 0712	2″	712	235	6.69	2.52	28.43	21.65	2.20	KP0712
CAH 0888	2 ½″	888	176	9.25	2.83	29.92	16.93	2.20	KP0888
CAH 1065	3″	1065	176	9.25	2.83	29.92	21.65	2.20	KP1065
CAH 1300	3″	1300	176	9.25	2.83	29.92	23.62	2.20	KP1300

ELEMENT SPECIFICATIONS							
Orado	Р	X	Y	Α			
Grade	Prefilter	General Purpose	Oil Removal	Activated Carbon			
Filter Efficiency (micron)	5 (micron)	1	.01	.01			
Max. Oil Carryover (ppm)	5 (ppm)	.50	.01	.001			
Element Color	Green	Blue	Red	Stainless Steel			

For the ultimate in filtration performance, reliability, and quality, look to KELTEC Technolab. Filtration excellence for today...and tomorrow.

KELTEC

Technolab

Notes:

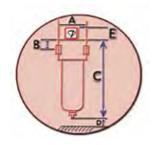
- 1) Grade A not suited for operation in oil-saturated conditions; typical replacement of grade A filters is maximum of six months of operation.
- 2) Grade A filters will not remove Carbon Monoxide or Carbon Dioxide gas.
- 3) Flow rates are based upon standard operating pressure of 100 psi. For flow rates using other than standard pressure, use following correction factors:

CORRECTION FACTOR—Multiply flow rate shown in above table by correction factor corresponding to working pressure:

Operating Pressure (psi	g) 1	15	44	73	100	131	160	189	218	247	299
Correction Factor		.50	.71	.87	1	1.12	1.22	1.32	1.44	1.57	1.70

4) Filters are suitable for all common mineral and synthetic oils.

5) Pressure gauge indicators standard for all models except housing number CAH0058, which uses a pop-up style indicator.





Compressed AIR FILTERS





Even in today's high-tech world, compressed air remains the primary power source for industry. Because it has many advantages over other types of energy, an increasing number of applications for compressed air are still being discovered.

Unfortunately, compressed air is subject to contamination from the atmosphere and the compressor itself. This results in corrosion and other related problems, which inevitably lead to system and equipment failure.

THE KELTEC Technolab SOLUTION: The Ultimate in Compressed Air Filtration

When it comes to keeping compressed air clean and oil-free, no one fits the bill like KELTEC Technolab. KELTEC Technolab's advanced line of coalescing filters for compressed air systems offers a rare blend of exceptional performance, proven reliability and uncommon value.

The KELTEC Technolab compressed air filter product line covers a full range of products to handle virtually any flow rate and operating condition. Our array of high-efficiency coalescers, particulate/general purpose coalescers, and adsorptive carbon filters offers solutions to virtually all compressed air filtration applications.





Synthetic LUBRICANTS

KELTEC Technolab offers a full range of PAO, diester and polyglycol based compressor lubricants, designed to match the most difficult compressor application. Continual testing and research combines to ensure that the most effective oil additives are used in order to virtually eliminate such common problems as foaming, oxidation, and deposit formation. Listed here, are some examples of available lubricants along with their typical properties:

KOA467C	PAO base oil							
	viscocity	SUS @	35° C /	100° F	49			
		SUS @		210° F	8			
	ISO viscocity index							
	flash point		230° C /	450° F				
	autoignition t	temp.	420° C /	785° F				
	pour point		-3° C /	-38° F				
	copper corrosion							
	thermal oxid		.20					
KOA680C	Diester base oil							
	viscocity	SUS @	35° C /	100° F	64			
		SUS @	100° C /	210° F	8			
	ISO viscocity index							
	flash point		250° C /	480° F				
	autoignition	temp.	420° C /					
	pour point		-7° C /	-45° F				
KPGRS	Polyglycol / ester base oil							
	viscocity	SUS @	35° C /	100° F	216			
		SUS @	200° C /	210° F	52			
	ISO viscocity index							
	flash point		260° C /	500° F				
	autoignition	temp.						
	pour point		-13° C /	-55° F				





Additional **PRODUCTS**

KELTEC Technolab produces a wide range of additional filter products, including:

- Air filters for compressors
- Air filters for vacuums
- Oil separators for vacuums

Air filters are produced with either resin impregnated cellulose or synthetic polyester filter media, in either plastisol (rubber) or metal end construction, as well as the latest type, metal-free air intake filters.

Oil separators for vacuum packages are constructed similar to that of the standard oil separators used in air compressors, and thus, will offer the same type of oil removal performance (in the range of 1–3 ppm / 1–3 mg/ m3). However, such separators are designed exclusively for flow direction from the outside to the inside of the separator, and are suitable only to a maximum pressure differential (collapse point) of 22 psi / 1.5 bar.







Panel Filter



KA 093

- 24" x 24" x 1.5" nominal
- 23.5" x 23.5" x 1.5" actual
- Galvanized frame
- Polyester felt media
- Washable
- 2500 SCFM
- .57" W.C. Δ P
- 10 micron-98% efficiency



KA 005

- 24" x 24" x 2" nominal
- 23.5" x 23.5" x 2" actual
- Galvanized frame
- Polyester felt media
- Washable
- 2500 SCFM
- 1.1" W.C. Δ P
- 10 micron-98% efficiency



KA 099

- 24" x 24" x 2" nominal
- 23.5" x 23.5" x 2" actual
- Galvanized frame
- Polyester felt media
- Washable
- 1250 SCFM
- .5" W.C. Δ P
- 4 micron-98% efficiency



KA 176

- 24" x 24" x 6" nominal
- 23.4" x 23.4" x 5-7/8" actual
- Galvanized frame
- Microglass media
- 1250 SCFM
- .5" W.C. Δ P
- 5 micron-98% efficiency



KA 164

- 24" x 24" x 12" nominal
- 23.4" x 23.4" x 11.5" actual
- Galvanized frame
- Microglass media
- 2500 SCFM
- .9" W.C. Δ P
- 2 micron-99.7% efficiency



KA 166

- 24" x 24" x 12" nominal
- 23.4" x 23.4" x 11.5" actual
- Galvanized frame
- Microglass media
- 1250 SCFM
- 1.0" W.C. Δ P
- .3 micron-99.97% efficiency



KA 771

- 18" x 18" x 12" nominal
- 17.5" x 17.5" x 11.62" actual
- Galvanized frame
- Microglass media
- 1250 SCFM
- .9" W.C. Δ P
- 2 micron-99.97% efficiency



KA 770

- 18" x 18" x 2" nominal
- 17.62" x 17.62" x 2" actual
- Galvanized frame
- Polyester felt media
- Washable
- 1250 SCFM
- .7" W.C. Δ P
- 10 micron-99% efficiency







Filters Designed and Built for Today's Industries

KELTEC Technolab, Inc. 2300 E. Enterprise Parkway • Twinsburg, OH 44087, U.S.A. 1-800-289-7377 • (330) 425-3100 • Fax (330) 425-3550 sales@keltecinc.com • www.keltecinc.com

KELTEC Technolab compressor filters and oil are suitable replacements for all major competitive interchanges. The technical characteristics of KELTEC Technolab products can be found within this guide. KELTEC Technolab filters have successfully replaced all other major brands of OEM and replacement filters in literally tens of thousands of applications.

KELTEC Technolab guarantees that its filters will meet or exceed the specifications and performance of the OEM, and further, that customers replacing OEM filters with KELTEC Technolab filters will experience no filter-related difficulty.

KELTEC Technolab, Inc. 2300 E. Enterprise Parkway Twinsburg, OH 44087, U.S.A. 1-800-289-7377 • (330) 425-3100 Fax (330) 425-3550 • sales@keltecinc.com w w w . k e I t e c i n c . c o m